# Labeling Guidelines

CLIMATE NEUTRA

# **Table Of Contents**

- 3 **Overview**
- 4 Brand Marks Quick Reference
- **Committed Vs. Certified**

# **Promotional Lockup**

- 6 Usage & Restrictions
- 7 Design Specifications & Restrictions

# **Certified Badge**

- 8 Usage & Restrictions
- 9 Design Specifications & Restrictions
- 10 Additional Resources

# I. Overview

#### SCOPE

This document is intended to provide guidance to any brand, publication, or individual wanting to represent their affiliation with Climate Neutral.

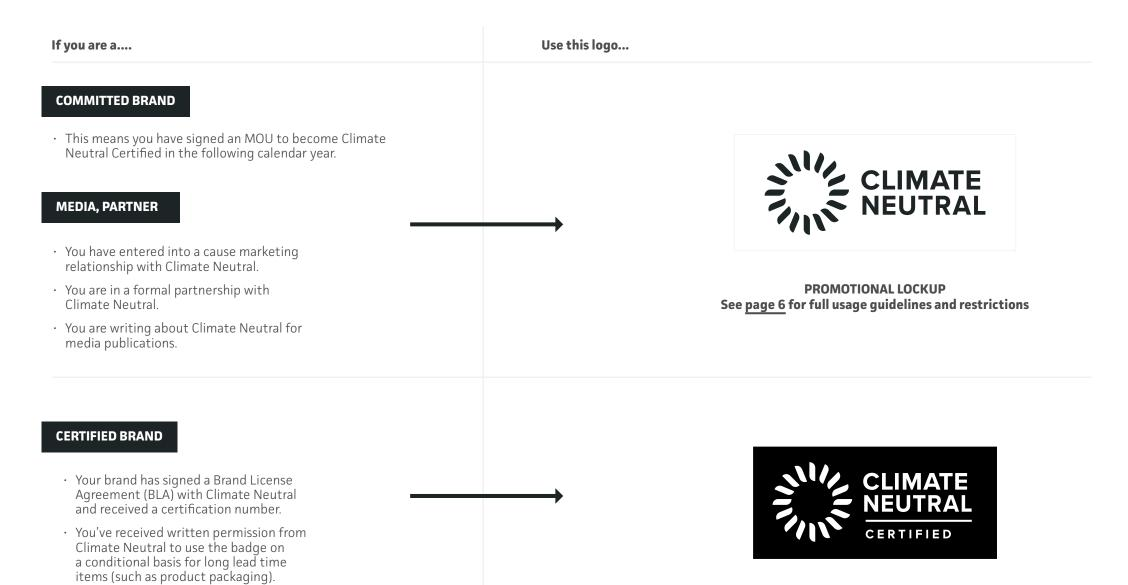
The usage of Climate Neutral Brand Marks are, in many cases, governed by signed agreements between Climate Neutral and relevant partners.

## **OBJECTIVE**

These guidelines are constructed to protect the credibility of the Climate Neutral Brand Mark. The integrity and consistency of the Climate Neutral Brand Mark is of paramount importance to both brands certified with our organization and the ultimate end consumer of these brands' goods and services.

# **II. Brand Marks**

**QUICK REFERENCE** 



CERTIFIED BADGE
See page 8 for full usage guidelines and restrictions

# **III. Committed Vs. Certified**

When brands are entering into a certification agreement with Climate Neutral, there are two stages of progression.

#### Committed

In this stage brands have signed an MOU stating their intention to offset the entirety of their footprint for the current calendar year.

During this time period, we understand that it is helpful for brands to have a visual toolkit that speaks to their intent to offset their carbon footprint.

We offer a limited use **Promotional** Lockup for this purpose (page 6).

#### Certified

A Climate Neutral Certified brand has measured their footprint, submitted a reduction plan for the current year, and purchased carbon credits that account for the entirety of their footprint in the previous year.

## **2019 CERTIFICATION TIMELINE**

	Now		<b>Estimate your total costs</b> Multiply your revenues by 0.4% for a rough estimate. If you don't make physical goods, you can adjust down. Alternative assume you generate about a ton of CO2 for every thousand dollars in cost of goods sold.
	By 12/31/2019	<u>.</u>	Sign our MOU (memorandum of understanding) It says you're committed to becoming Climate Neutral for 2019 and we're both excited to tell the world.
COMMITTED >>>	By 3/15/2020		<b>Measure your footprint</b> If your revenues are less than \$100m, you can measure them yourself. We can help. Otherwise, we'll want to see a 3rd party audited emissions report.
444 COMI	By 4/21/2020	ĪΦ	Create a plan to reduce your emissions  Submit an action plan to show how you plan to reduce and manage your emissions.
	On Or Before 4/21/2020	-	Offset your impact  Buy enough qualifying carbon credits to fully offset your emissions. We'll help you figure out what kinds of credits qualify. We'll even buy credits for you if you want.
	On Or Before 4/21/2020		<b>Sign our BLA (brand license agreement)</b> This agreement signifies you've met the requirements for certification and are permitted to use the Certified Badge
ERTIFIED	On Or Before 4/21/2020		Label your products  Send us your work (calculations, audits, and evidence of offset purchases) and then add the Certified Climate Neutral badge to your products, website, and anywhere else you'd like.

## III. COMMITTED VS CERTIFIED | Climate Neutral Labeling Guidelines

# **IV. Promotional Lockup**

**USAGE & RESTRICTIONS** 



↓ Download logo assets at ClimateNeutral.org/Brand

#### **HOW THIS MARK CAN BE USED**

• For Climate Neutral <u>Committed</u> brands, the Promotional Lockup should be used with a qualifying statement like the example to the right.

## **Committed Brand Qualifying Statement Example:**

"We are pleased to be working with Climate Neutral, a non-profit organization that is helping us work toward carbon neutrality by measuring, reducing, and offsetting

#### WHO CAN USE THIS MARK

- Your brand has signed an MOU to become Climate Neutral Certified in the following calendar year. This stage is referred to as "Climate Neutral Committed."
- You have entered into a cause marketing relationship with Climate Neutral.
- · You are in a formal partnership with Climate Neutral.
- · You are writing about Climate Neutral for media publications.

#### WHERE THIS MARK BE CAN BE USED

☐ Presentations (PowerPoint, Keynote, Google Slides etc)

 Exceptions will be made on a case-by-case basis and only granted through written permission by Climate Neutral. To request an alternate use case approval, email info@climateneutral.org

## **RESTRICTIONS**

- The Promotional Lockup should never be used on product packaging.
- The Promotional Lockup should not be used in printed collateral such as Annual Reports or Product Brochures.
- The Promotional Lockup should not be used in a context along side other certifications in a manner that implies Climate Neutral Certification (eg in the footer of your site next to a B Corp and Certified Fair Trade logo).

# **IV. Promotional Lockup**

**DESIGN SPECIFICATIONS & RESTRICTIONS** 

## **COLORS**

The Promotional Lockup may be used in black (preferred) or in white reverse when used against dark backgrounds.





PROMOTIONAL LOCKUP - BLACK R: 0 G: 0 B: 0

C: 0 M: 0 Y: 0 K: 100

Hex: #000

PROMOTIONAL LOCKUP - WHITE R: 255 G: 255 B: 255 C: 0 M: 0 Y: 0 K: 0

Hex: #FFF

#### **MINIMUM SIZE**

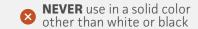
In order to preserve legibility, the Promotional Lockup should never appear smaller than the sizes outlined below.

0.78 inches 55 pixels



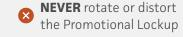
#### **PROHIBITED USES**













**NEVER** add elements to the Promotional Lockup that imply a designation or

## **CLEAR SPACE REQUIREMENTS**

Always ensure that the Promotional Lockup has adequate space to breathe. TIP: Use the height of a half circle from inside the burst to ensure proper clearspace.



# V. Certified Badge

**USAGE & RESTRICTIONS** 





**→** Download logo assets at **ClimateNeutral.org/Brand** 

#### **HOW THIS MARK CAN BE USED**

 The Certified Badge can be used alone and doesn't require additional context. If you wish to include context on what the Climate Neutral Certified Badge means, see statement to the right for a suggestion.

"Our brand is Climate Neutral Certified, which means we have measured, reduced, and offset our entire carbon footprint."

#### **WHO CAN USE THIS MARK**

- Your brand has signed a BLA with Climate Neutral and received a certification number.
- You've received written permission from Climate Neutral to use the badge on a conditional basis for long lead time items (such as product packaging).

## **RESTRICTIONS**

Brands who are in the Committed stage may not use the Certified Badge under any circumstances.

#### WHERE THIS MARK BE CAN BE USED

Once certified, the Certified Badge can appear in any location that your brand's primary logo would appear (provided that the design specs on page 10 are met). This includes but is not limited to:

- ☐ Product Packaging
- ☐ Websites
- ☐ Presentations (PowerPoint, Keynote, Google Slides etc)
- ☐ Blog Posts & Digital Publications
- ☐ Social Media
- ☐ Emails

IV. PROMOTIONAL LOCKUP | Climate Neutral Labeling Guidelines

# V. Certified Badge

#### **DESIGN SPECIFICATIONS & RESTRICTIONS**

## **ORIENTATION**

The Certified Badge is available in two different orientations. Chose the option best suited to your available space in order to maximize legibility.



HORIZONTAL



VERTICAL

## COLORS

The Certified Badge may be used in black (preferred) or in white reverse when used against dark backgrounds.



CERTIFIED BADGE - BLACK R: 0 G: 0 B: 0 C: 0 M: 0 Y: 0 K: 100 Hex: #000



CERTIFIED BADGE - WHITE R: 255 G: 255 B: 255 C: 0 M: 0 Y: 0 K: 0 Hex: #FFF


#### **CLEAR SPACE REQUIREMENTS**

Always ensure that the Certified Badge has adequate space to breathe. TIP: Use the diameter of the circle from inside the burst to ensure proper clearspace.



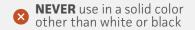
## **MINIMUM SIZE**

In order to preserve legibility, the Certified Badge should never appear smaller than the sizes outlined below.



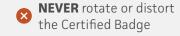
#### **PROHIBITED USES**













2020 CERTIFIED BRAND

**NEVER** add elements to the Certified Badge that imply a designation or

# **VI. Additional Resources**

DOWNLOAD ASSETS

ClimateNeutral.org/Brand

# CONTACT US

Have a question not answered in this document? Have feedback on this document? Contact us at info@climateneutral.org.



© Copyright 2019 Climate Neutral. All rights reserved.